

# **CONNECT AND PROTECT**

# Varistar Containment





#### **OVERVIEW**

٨	ΛA	١ı	N	1	$\sim$	٨	т	٨	1	$\cap$	^
I١	/I /-	٩ı	IV	ш	57	н		н	ш	u	U

Capillets	٠	٠	٠	٠	٠	٠	٠	

Wall mounted cases ..... 2

Accessories for cabinets and wall

mounted cases ... 3

Climate control . . 4

Electronics cases . . . . . . 5

Subracks/ 19" chassis . . . . . 6

Front panels, plug-in units . . . . 7

Systems ..... 8

Power supply units . . . . . . . 9

Backplanes . . . . 10

Connectors, front panel component system . . . . . . 11

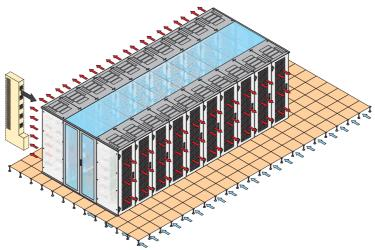
Appendix ..... 12



01012006

### THE SCHROFF CONTAINMENT SYSTEM LETS YOU CREATE CONTAINMENT INSTALLATIONS WITHOUT PROBLEMS. INCREASE EFFICIENCY AND CUT ENERGY COSTS

- · Consistent separation of cold and hot air
- Overpressure in the containment: Blow-in temperature of air conditioner is almost the same as the temperature in front of the servers
- No temperature layering in front of the 19" plane inside the containment
- No subcooling: possibilities to optimize temperature in data centres
- Higher packing density per cabinet is possible with the same climate control elements
- · Low investment with short ROI no maintenance costs



Cold aisle containment



Overview ..... 1.202

VARISTAR Platform.

Containment

Dimensions . . . . . 1.8

system . . . . . . 1.204

### Cabinets - VARISTAR containment

#### **OVERVIEW**

#### **CONTAINMENT OF VARISTAR CABINETS**

- · Modular standard components enable flexible adaptation to the requirements of your IT
- · Base system simple to combine and modify
- · Minimal investment risk thanks to completely matched climate control system
- · Short implementation time with minimum outlay



#### **VARISTAR CONTAINMENT SYSTEM**

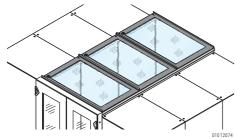
- Preconfigured containment solution from modular standard components (consisting of 6 Varistar server cabinets, RAL 7021, height 2000 mm, width 800 mm, depth 1200 mm) including containment components; containment aisle width 1200 mm)
- Simple to expand or to use as the configuration basis for your individual containment solution
- Can be delivered in 10 working days



#### **DOORS**

01014007

- · Standard solutions for 2000 mm and 2200 mm high cabinets
- Swing doors
- Sliding doors
  - Mechanical
  - Electronic



#### **TOP COVERS**

- · Standard solutions for aisle width 1200 mm
- For 600 mm and 800 mm wide cabinets
- · Integration of cabinets with other dimensions (heights)
- · Free aisle height can be raised by 84 mm



#### **AIR PARTITIONING**

- · For server and network cabinets
- · For cabinets with different widths and recessed 19" planes
- · Solid covers with cable ducting or cable routing (cable fingers, cable channels)
- · Halogen-free gasketing UL 94 HF-1

#### **SERVICEPLUS**

e.g. set-up service and commissioning

e.g. custom modifications and developments

e.g. free combination of components

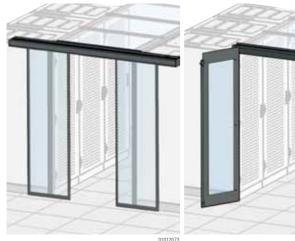
Ooors	
Swing doors Sliding doors, nechanical,	1.20
Fouch variant Sliding door,	1.205
electronic	1.20
Гор covers Гор cover elements	1.20
Air partitioning .	1.21
VARISTAR ElectronicsVARISTAR	1.10
EMC	1.54
/ARISTAR Seismic /ARISTAR Datacom and	1.84
Networking Fechnology VARISTAR Air/water heat	1.124
	1.224



#### **VARISTAR CONTAINMENT SYSTEMS**







Sliding containment door, mechanical, touch

Swing containment door

- Preconfigured containment solutions from modular standard components
- Simple to expand or to use as the configuration basis for your individual containment solution
- Consists of 6 Varistar server cabinets (height 2000 mm, width 800 mm, depth 1200 mm) including containment components
- Containment aisle width 1200 mm, all components in RAL 7021
- Can be delivered in 10 working days

#### **DELIVERY INCLUDES**

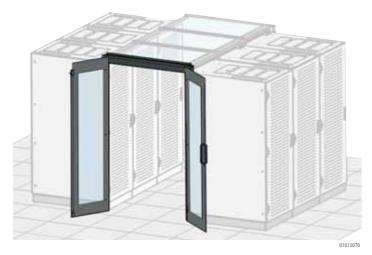
Item	Qty	Description
1	6	Welded basic frame, Slim-Line, St profile, zinc-plated, powder-coated, RAL 7021
2	24	Adjustable foot
3	6	Flat top cover, raised, St, RAL 7021, cutouts for brush strip mounting
4	12	Brush strip for cable entry to flat top cover
5	6	Front door, St, RAL 7021, with 180° hinges and perforation, 3- point locking and lever handle
6	6	Rear door, double door, St, RAL 7021, with 180° hinges and perforation, 3-point locking and lever handle
7	24	Cross member, RAL 7021, to accept 19" panel/slide mounts
8	24	19" panel/slide mounts, RAL 7021, mounted at 75 mm intervals
9	12	Air baffle, St, RAL 7021, with brush strip for cable ducting
10	24	Central C rail for lateral cable routing in cabinet
11	48	Steel cable bracket
12	4	Side panel, screw-fixed, for aisle closure, St, RAL 7021
13	1	Sliding containment doors, mechanical, Al extruded frame, 10 mm laminated safety glass, sliding mechanism and rail, fixing materials kit
14	1	Swing containment doors, St frame, 1.5 mm, with 6 mm single pane safety glass and 180° hinges
15	1	Top containment covers, frame St, 2 mm, RAL 7021, 7 mm laminated safety glass, length 1200 mm
16	6	Fixing materials for top cover universal profile
17	2	Top cover universal profile, Al, length 2400 mm, RAL 7021
18	4	Side-by-side mounting kit for cabinets
19	1	Containment gasketing kit
20	1	Separator for adjustable cabinet foot

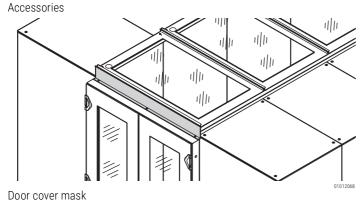
#### **ORDER INFORMATION**

Description	Part no.
Varistar Containment Systems	10130-250



#### **SWING DOORS**





- Suitable for 2000 and 2200 mm high cabinets
- · Double doors suitable for an aisle width of 1200 mm
- 2 colours

  - Black grey (RAL 7021)Light grey (RAL 7035)

#### **DELIVERY COMPRISES**

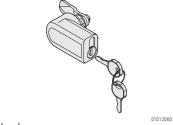
Item	Qty	Description
1	2	Frame St, 1.5 mm; with single pane safety glass 6 mm and 180° hinge, 2-point magnetic locking on main door, bolt on side door to lock into the floor
2	1	Fixing material kit (for cabinet side)

#### **ORDER INFORMATION**

Colour	Part no.			
RAL 7021	21130-583			
RAL 7035	22130-583			
Accessories				
Door locking PU 1 pieces 23130-437				
al aisle heights	Page 1.216			
	RAL 7021 RAL 7035			

#### **NOTE**

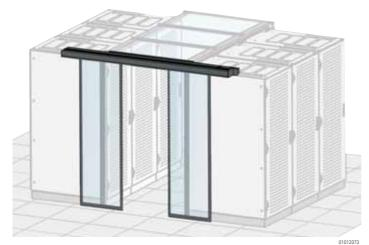
- Please order suitable door cover masks (above the door)
- Optional lever handle with lock on request

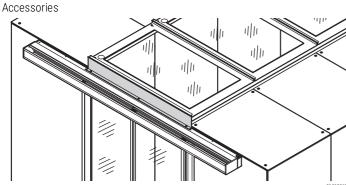


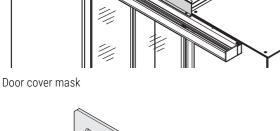
Lock



#### **SLIDING DOOR, MECHANICAL, TOUCH VARIANT**









- Doors open symmetrically (both wings open at same time); door catch with magnet (door stays open); closes automatically when lightly tapped
- Double doors suitable for an aisle width of 1200 mm
- Colour black grey (RAL 7021)

#### **DELIVERY COMPRISES**

Item	Qty	Description
1	2	Sliding door, frame Al extrusion; laminated safety glass 10 mm, sliding gear
2	1	Slide rail with front trim
3	1	Fixing material kit (for cabinet side)

#### **ORDER INFORMATION**

Description	Part no.
Sliding door, mechanical, Touch variant version	21130-060
Accessories	
Reed contact 1 piece	60130-065
Door seal cover for various aisle heights	Page 1.217

#### NOTE

Please order suitable door cover maskSs (above the door) separately

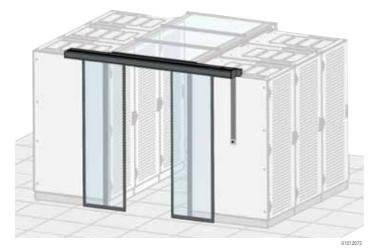



Assembly kit

6 | nVent.com/SCHROFF SCHROFF PRODUCT CATALOG 05/2018

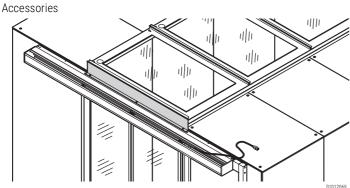


#### **SLIDING DOOR, ELECTRONIC**

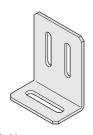




Optional door opening with motion sensor



Door cover mask



Assembly kit

- Suitable for 2000 and 2200 mm high cabinets
- Door is opened/closed using a button (outside and inside); manually in case of power failure
- · Double doors suitable for an aisle width of 1200 mm
- Colour black grey (RAL 7021)
- · Optional door activation with motion sensor or operator unit with access control

#### **DELIVERY COMPRISES**

Item	Qty	Description
1	2	Sliding door, frame Al extrusion;
		laminated safety glass 10 mm, door sliding gear,
		connector cable and button to operate door
2	1	Slide rail with front trim
3	1	Fixing material kit (for cabinet side)

#### ORDER INFORMATION

Description	Part no.
Sliding door, electronic	21130-073
Accessories	
Reed contact 1 piece	60130-065
Battery pack 1 piece	60130-066
Motion detector 1 piece	60130-067
Door seal cover for various aisle heights	Page 1.218

#### NOTE

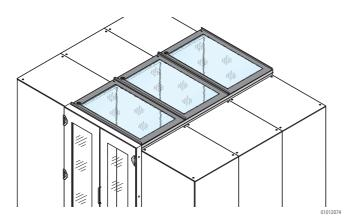
- Please order suitable door cover masks (above the door) separately
- An assembly kit is required for cabinet height 2200 mm with base/plinth, please order separately
- The door system must be maintained and inspected regularly

01012059



#### **TOP COVER ELEMENTS**





- Suitable for an aisle width of 1200 mm
- Top cover with safety glass (VSG)
- For cabinet widths 600 and 800 mm
- A top cover profile can raise the aisle height by 84 mm; please order separately
- Top cover can be removed from inside (allows access to lighting and facilitates maintenance works)

#### **DELIVERY COMPRISES**

Item	Qty	Description
1	1	Frame St, 2 mm, RAL 7021; safety glass (VSG) 7 mm, length 1200 mm
2	1	Fixing material kit

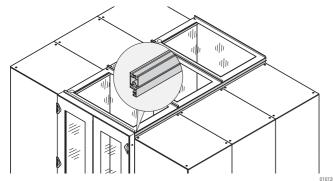
#### **ORDER INFORMATION**

For cabinet width	Part no.
mm	
600	21130-588
800	21130-589
400 mm, PU 2 pieces	21130-594
Assembly kit bracket for top cover raising profile, PU 6 pieces	
	mm 600 800 400 mm, PU 2 pieces

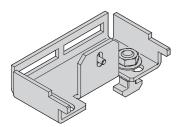
#### NOTE

 Where a mechanical sliding door is used, the top cover directly beside the door must be 100 mm narrower, see page 1.205

#### **UNIVERSAL PROFILE TO RAISE TOP COVER**



Application with raised top covers



Accessory: Assembly kit to mount universal top cover profile

- The top cover elements can be raised by 84 mm using a profile
- · Integration of cabinets with other dimensions
- The profile has a T-groove on the inside that allows lamps, sensors, etc, to be mounted easily

#### **DELIVERY COMPRISES**

Item	Qty	Description
1	2	Al extrusion, RAL 7021, length 2400 mm

#### **ORDER INFORMATION**

Description	Part no.
Universal top cover profile, height 84 mm	21130-594
Accessories	
Assembly kit Bracket for universal top cover profile, PU 6 pieces	23130-433

#### NOTE

 To mount a profile, an assembly kit (2 pieces) is required; please order separately



#### **AUTOMATIC ENCLOSURE TOP COVERS**





- Automatic containment top covers open automatically in the event of fire so that the sprinkler systems installed above the containment top cover can put out the fire. In normal operation, the top covers are kept closed by electromagnets and open when the floating contact of the fire detection system is opened
- · Suitable for an aisle width of 1200 mm
- · For cabinet widths of 600 or 800 mm
- Top cover with safety glass, 7 mm
- With the universal top cover profile, the aisle height can be increased by 84 mm; please order separately
- The top cover can be removed from the inside. When opened, the top cover provides access to lighting and sprinkler systems above the containment system for maintenance work
- Please order the control unit, which can be used to control up to 12 automatic top covers, separately
- A 24  $V_{DC}$  power supply unit is required to operate the system. Please order separately

#### **DELIVERY INCLUDES**

Item	Qty.	Description
1	1	Frame, St, 2 mm, RAL 7021; 7 mm laminated safety glass, length 1200 mm, electromagnet with 1200 mm connection cable
2	1	T-shaped connecting plug
3	1	Fixing materials kit

#### ORDER INFORMATION

Description	Part no.
Automatic containment top cover, width 600 mm	21130-592
Automatic containment top cover, width 800 mm	21130-593
Accessories	
Raised top cover Length 2400 mm, PU 2 pieces	21130-594
Assembly kit Bracket for universal top cover profile, PU 6 pieces	23130-433
Control unit for automatic top covers 1 set	23130-205
Power supply for control unit For power distribution of up to 12 automatic top covers, input 100 to 240 $\rm V_{AC}$ , output: 24 $\rm V_{DC}$ , 40 W, 1 piece	23130-227
Connecting/extension cable, 1 m	23130-206
Connecting/extension cable, 2 m	23130-207
Connecting/extension cable, 5 m	23130-226

#### **CONTROL UNIT FOR AUTOMATIC TOP COVERS**

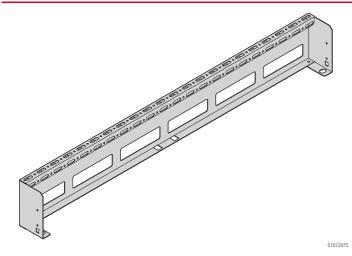


- Control unit for up to 12 automatic top covers
- Inputs:
- External 24 V<sub>DC</sub> power supply unit required, please order separately
- 2 floating contacts for connecting to a fire detection system and another opening/test button
- Output: 24 V<sub>DC</sub> connection for the control and voltage supply of up to 12 automatic enclosure top covers, which can be connected in series

Description	Part no.
Control unit for automatic top covers	23130-205



#### **ADAPTORS FOR CABLE ROUTING**





Mounting bracket for cable route adaptor

Suitable for VARISTAR cabinets and all common cable panel systems

#### **DELIVERY COMPRISES**

Item	Qty	Description	
1	2	St profile, RAL 7021	

#### **ORDER INFORMATION**

Description	For cabinet depth	Part no.
	mm	
Cable route adaptor	1000	21130-596
Cable route adaptor	1200	21130-597
Accessories		
Mounting bracket for cable route adaptor Bracket, St, PU 2 pieces		21130-598

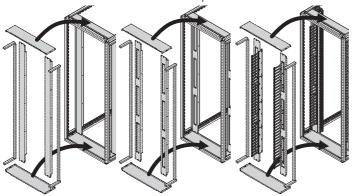
#### NOT

 Mounting bracket for cable route adaptor is required for containment without universal top cover profile



#### **COVERS**

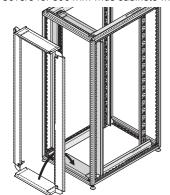
Covers for 800 mm wide cabinets with adapter bracket for reduced width




Covers solid, width 800 Cover with lateral cutouts

Cover with cable finger/ cable channel

Covers for 800 mm wide cabinets with cross member





Covers, width 800 mm Cover with lateral cut-outs

- All around the front, covers prevent unwanted air short-circuits, i.e. the mixture of warm exhaust air with cold inbound air
- For cabinet width 600 or 800 mm, for cabinet height 42 or 47 U
- Versions for installation with adapter bracket for reduced width or cross member
- · Solid covers
- · Covers for 800 mm wide cabinets with cut-outs for cable routing
- Covers with vertical cable fingers for 800 mm wide cabinets Cable routing with cable channel (hinged cover at front) for 800 m wide cabinets
- Suitable divider plates are available for 19" planes mounted with recess (70, 145, 220 mm)
- · Network and server cabinets can be arranged side by side
- Gaskets, UL 94 HF-1, -20 °C ... 100° C

#### **DELIVERY COMPRISES**

Item	Qty	Description
1a	2	Cover, St, 1 mm, RAL 7021, left/right
		(at 600 mm width only gaskets instead of covers)
2	1	Cover, top, St, 1 mm, RAL 7021
3	1	Cover, bottom, St, 1 mm, RAL 7021
4	1	Fixing material kit, gaskets, user manual

#### **ORDER INFORMATION**

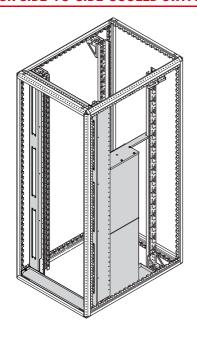
Height		Covers for front air separation	For 600 mm wide cabinets	For 800 mm wide cabinets with adapter bracket for reduced width				For 800 mm wide cabinets with cross member	
				Solid cover	Cover with lateral cut-outs for cables	Cover with cable fingers	Cover with cable panels	Solid cover	Cover with lateral cut-outs for cables
U	mm		Part No.	Part No.	Part No.	Part No.	Part No.	Part No.	Part No.
42	2000	for 70 mm recessed 19" plane	21130-624	21130-627	21130-629	-	-	23130-550	23130-558
42	2000	for 145 mm recessed 19" plane	21130-618	21130-631	21130-620	-	-	23130-550	23130-558
42	2000	for 220 mm recessed 19" plane	21130-622	21130-633	21130-623	21130-636	21130-638	23130-550	23130-558
47	2200	for 70 mm recessed 19" plane	21130-625	21130-628	21130-630	-	-	23130-551	23130-559
47	2200	for 145 mm recessed 19" plane	21130-619	21130-632	21130-621	-	-	23130-551	23130-559
47	2200	for 220 mm recessed 19" plane	21130-626	21130-634	21130-635	21130-637	21130-639	23130-551	23130-559
Acc	essorie	es		•			_		
Lati	oral 10"	haffle plates for 42 H cabinets for la	toral tarmination in	donth of 70 mm	DII 1 niooo				21120-640

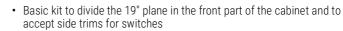
01015055

Lateral 19" baffle plates for 42 U cabinets, for lateral termination in depth of 70 mm, PU 1 piece	21130-640
Lateral 19" baffle plates for 42 U cabinets, for lateral termination in depth of 145 mm, PU 1 piece	21130-642
Lateral 19" baffle plates for 47 U cabinets, for lateral termination in depth of 70 mm, PU 1 piece	21130-641
Lateral 19" baffle plates for 47 U cabinets, for lateral termination in depth of 145 mm, PU 1 piece	21130-643
Brush strip for closing the open cable through-ducting opening, 1 U, black, PU 6 pieces	23130-153
Clip-on 19" plastic front panels to close the open cable through-ducting opening of the lateral cladding parts, 1 U, black, PU 10 pieces	D19BPT1RU



#### **BASIC KIT FOR SIDE-TO-SIDE-COOLED SWITCHES**





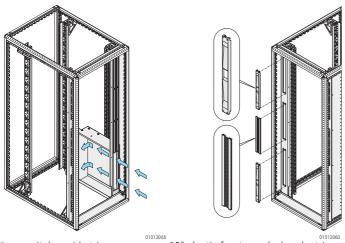
- For 800 mm wide VARISTAR cabinets
- with 145 mm recessed 19" plane
- Right front bezel with 5 x air inlets; air inlets that are not required can be closed with easy-to-cut gasketing material
- Left front bezel for back-to-back cabling with 3 x 19"/1 U cut-outs (please order brush strips and filler panels separately)
- · Kit can also be retrofitted to cabinets already installed in rows

#### **DELIVERY INCLUDES**

Item	Qty	Description
1	2	Front frame, St, 1 mm, RAL 7021 (for top and bottom)
2	1	Cover, left, St, 1 mm, RAL 7021 (3 openings)
3	1	Cover, right, St, 1 mm, RAL 7021 (5 openings)
4	1	Base, St, 1 mm, AlZn, for Cisco side trim
5	1	Top cover, St, 1 mm, AlZn, for Cisco side trim
6	6	Gasketing (can be cut as required for air inlets)
7	1	Fixing materials kit, gasketing, user manual



#### 13067



Cisco switches side trims

19" plastic front panels, brush strips to close cable ducting openings

#### **ORDER INFORMATION**

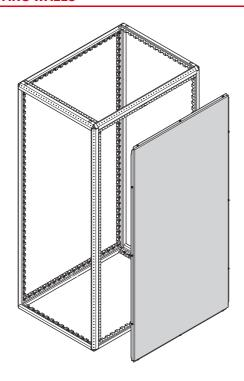
For cabinet heig	ht	For cabinet widt	th Part no.
U	mm	mm	
42	2000	800	21130-646
47	2200	800	21130-647
Accessories			
Side trims for Ci AlZn, 1 mm, 1 ki		for Cisco Switch 4503, s	23130-490
Side trims for Ci AlZn, 1 mm, 1 ki		for Cisco Switch 4506, s	side trim 23130-491
Side trims for Ci AlZn, 1 mm, 1 ki		for Cisco Switch 4507, s	side trim 23130-492
Side trims for Ci AlZn, 1 mm, 1 ki		for Cisco Switch 4510, s	side trim 23130-493
Side trims for Ci AlZn, 1 mm, 1 ki		for Cisco Switch 6506, s	23130-494
Side trims for Ci AlZn, 1 mm, 1 ki		for Cisco Switch 6509, s	23130-495
Side trims for Ci AlZn, 1 mm, 1 ki		for Cisco Switch 6510, s	23130-496
		s to close the open cable cladding parts 1 U, blac	•
Brush strip for c U, black, PU 6 pi		n cable through-ducting	opening 1 23130-153

#### NOTE

- Please order appropriate quantity and suitable Cisco switch side trims separately
- Cover for lateral cable through-ducting openings (please order brush strip and 19" front panel separately)



#### **SEPARATING WALLS**



- · Where cabinets are arranged in rows the separating wall replaces the cabinet side wall
- · Mounts laterally, prevents unauthorised access
- For cabinet height 42 or 47 U and cabinet depth 1000 mm or 1200 mm

#### **DELIVERY COMPRISES**

Item	Qty	Description
1	1	Separating wall, St, 1 mm, finish AlZn
2	1	Fixing material kit, user manual

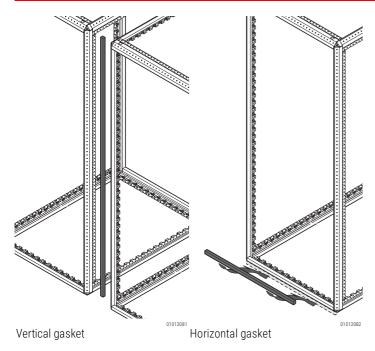
#### **ORDER INFORMATION**

For cabinet height	For cabinet depth	Part no.
U	mm	
42	1000	23130-480
42	1200	23130-481
47	1000	23130-484
47	1200	23130-485

01012058



#### **GASKETING**



• Gasketing kits to seal front against air short-circuits

#### **DELIVERY COMPRISES**

Item	Qty	Description
1	1	Gasket, halogen-free
2	1	User manual

#### **ORDER INFORMATION**

Description	Length mm	Part no.
Vertical gasket for vertical sealing between 10 cabinets	3000	23130-475
Horizontal gasket for two 600 mm wide cabinets with adjustable feet	1200	23130-477
Horizontal gasket for two 800 mm wide cabinets with adjustable feet	1600	23130-478

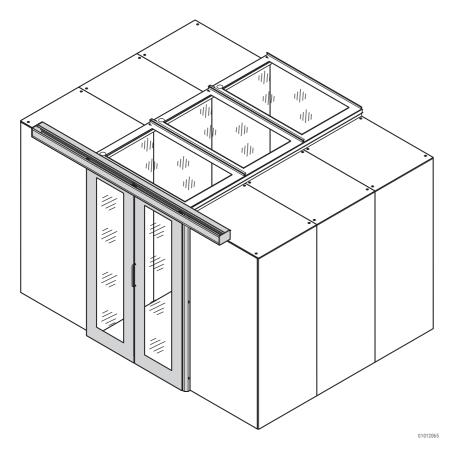


### Cabinets - Varistar ServicePLUS containment

#### SCHROFF

#### **CONFIGURATION AID FOR AISLE CONTAINMENT**

- · For cabinet rows
  - · Cabinet height 2000 and 2200 mm
  - Aisle width 1200 mm
  - · Cabinet width 600 mm and 800 mm
- Colour RAL 7021, swing door also in RAL 7035
- · Configure your containment system from individual components
- Once you have selected the desires cabinet containment height, the row number (first column of the configuration tables) guides you through all subsequent configurations pages that apply to these dimensions (see example below)
- · Assembly on request



#### Example 6 cabinet containment cells (here: row 6)

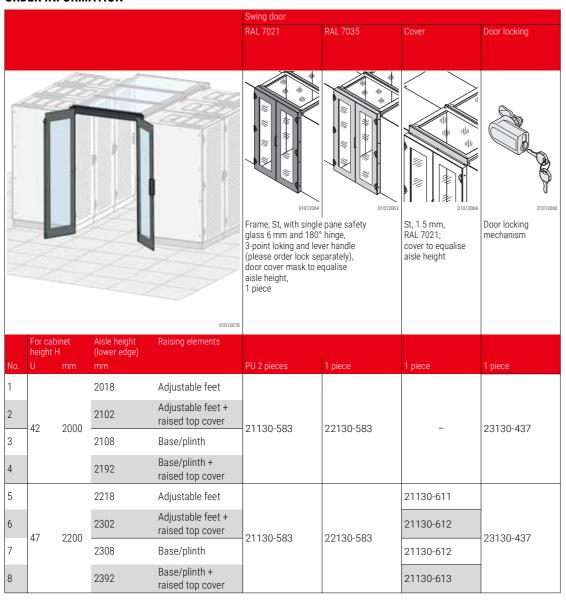
Qty	Description	Order no.
6	Side-to-side cabinet, 47 U, 2200 mm high, 800 mm wide, 1200 mm deep, with front and rear door, RAL 7021, 1 piece (see chapter VARISTAR data/network systems)	10130-233
2	Side panel screw fixed, height 47 U - 2200 mm, for cabinet depth 1200 mm, RAL 7021, PU 2 pieces (see chapter VARISTAR data/network systems)	22130-537
1	Sliding door, mechanical, for cabinet height 2200 mm, aisle height 2102 mm, with adjustable foot + top cover raising element, 1 piece	21130-060
1	Door cover mask to equalize aisle height, 1 piece	21130-612
3	Top cover, for cabinet width 800 mm, aisle width 1200 mm, 1 piece	21130-589
1	Universal top cover profile, length 2400 mm, height 84 mm, PU 2 pieces	21130-594
1	Assembly kit for universal top cover profile, PU 6 pieces	23130-433
5	Cover, for lateral termination, 70 mm recessed, PU 1 kit	21130-638
5	Cover with lateral cutouts, by 145 mm recessed 19" plane, PU 1 kit	21130-632
2	Cover for lateral termination, depth-offset 70 mm, 1 piece	21130-643

	Page
Folding doors	1.216
Sliding door (touch), mechanical	1.217
Automatic sliding doors	1.218
Top covers	1.219
Cable panel adapter, covers beside 19" plane, solid	1.221
Covers beside 19" plane, 800 mm, with adapter bracket for reduced width	1.222
Covers with cable ducting, cable finger, cable channel	1.223
Cover for various 19" installation depth, separating wall	1.224
Airflow for side-to-side-cooled switches	1.224
Separating wall, gasketing kits	1.226
Configuration of SHX 30 air/ water heat exchanger	1.227



#### **SWING DOORS**

#### **ORDER INFORMATION**





#### **SLIDING DOORS (TOUCH), MECHANICAL**





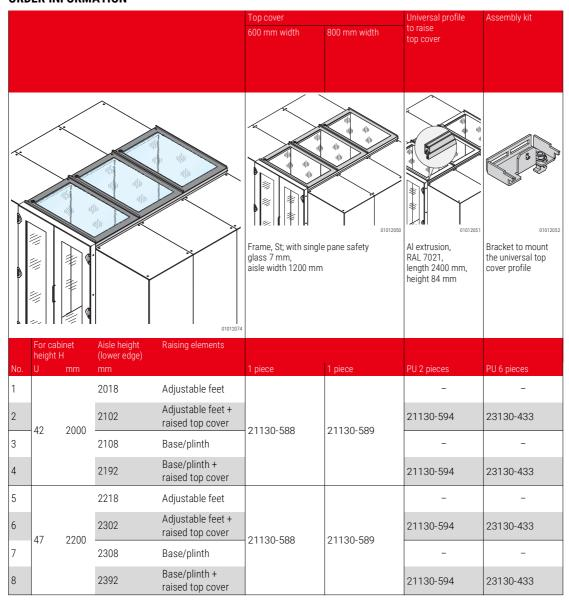
#### **AUTOMATIC SLIDING DOORS**

#### **ORDER INFORMATION**

					Automatic sliding do	or			
					RAL 7021	Cover	Reed contact	Motion detector	Battery pack
					Sliding door, frame, St, with single pane safety glass 6 mm, closes electrically by pushbutton	Door cover mask to equalise aisle height, 1 piece	Prepared for integration into door boxes, magnet detects when door is opened; connects to door plate	Prepared for mounting on door box, power supply via connector on door plate	Prepared for integration into door boxes
	For cab	inot	Aisle height	Raising elements					
	height F		(lower edge)	Raising elements					
	U	mm	mm		PU 2 pieces	1 piece	1 piece	1 piece	1 piece
			2018	Adjustable feet					
	42	2000	2102	Adjustable feet + raised top cover	21130-073	_	60130-065	60130-067	60130-066
3			2108	Base/plinth					
1			2192	Base/plinth + raised top cover					
5			2218	Adjustable feet		-			
5	47 2200 -	2302	Adjustable feet + raised top cover	21130-073	21130-040	60130-065	60400.067	60130-066	
7		2308	Base/plinth	21100-0/3	21130-040	00130-003	60130-067	00130-000	
8		2392	Base/plinth + raised top cover		21130-059				



#### **TOP COVERS**





#### **AUTOMATIC FAN TOP COVERS**

#### **ORDER INFORMATION**

					Automatic top co	ver					
					600 mm width	800 mm width	Control unit for top covers	Power supply for control unit	Connection/ extension cable Length 1 m	Connection/ extension cable Length 2 m	Connection/ extension cable Length 5 m
				01012074	mm, electromagnet wit connection cable,	glass, length 1200 th 1200 mm	Control unit for up to 12 automatic top covers, inputs: - 24 V <sub>DC</sub> and 2 floating contacts; output: 24 V <sub>DC</sub>		Cable with plug, 1 m	Cable with plug, 2 m	O1017056  Cable with plug, 5 m
No.	For cal height U		Aisle height (lower edge) mm	Raising elements	1 piece	1 piece	1 piece	1 piece	1 piece	1 piece	1 piece
1			2018	Adjustable feet						·	
2	42	2000	2102	Adjustable feet + raised top cover	- 21130-592	21130-593	23130-205	23130-227	23130-206	23130-207	23130-226
3	72	2000	2108	Base/plinth	21100 092	21100 090	20100 200	23130 227	23130 200	23130 207	20100 220
4			2192	Base/plinth + raised top cover							
5			2218	Adjustable feet							
6	47	2200	2302	Adjustable feet + raised top cover	21130-592	21130-593	23130-205	23130-227	23130-206	23130-207	23130-226
7	''	2200	2308	Base/plinth	21100 072	21100 000	23130 200	23130-227	23130-200	23130-207	20100 220
8			2392	Base/plinth + raised top cover							



#### **CABLE PANEL ADAPTER, COVERS BESIDE 19" PLANE, SOLID**

					Adaptors for cable ro	uting		Covers beside 19" plane, solid, 600 mm cabinet width			
					for 1000 mm cabinet depth	for 1200 mm cabinet depth	Mounting bracket for cable route adaptor	for 70 mm recessed 19" plane	for 145 mm recessed 19" plane	for 220 mm recessed 19" plane	
				01013006	St profile, RAL 7021; fits to cabinet with a and has drilled holes to bolt on cable pane	-	0 0 0 0 1012076 Bracket, St, 1.5 mm		I right; Cover at top an	o1012053 d bottom	
No.	For cabir height H U		Aisle height (lower edge) mm	Raising elements	PU 2 pieces	PU 2 pieces	PU 2 pieces	PU 1 kit	PU 1 kit	PU 1 kit	
1			2018	Adjustable feet							
2	42	2000	2102	Adjustable feet + raised top cover	21130-596	21130-597	21130-598	21130-624	21130-618	21130-622	
3	72	2000	2108	Base/plinth	21130-370	21130 397	21100 090	21130-024	21100 010	21130 022	
4			2192	Base/plinth + raised top cover							
5			2218	Adjustable feet							
6	47 2200	2302	Adjustable feet + raised top cover	21130-596	21130-597	21130-598	21130-625	21130-619	21130-626		
7	77	47 2200	2308	Base/plinth	21130-390	21100 097	21100 090	21130-023	21100019	21100 020	
8			2392	Base/plinth + raised top cover							



#### COVERS BESIDE 19" PLANE, 800 MM, WITH ADAPTER BRACKET FOR REDUCED WIDTH

#### **ORDER INFORMATION**





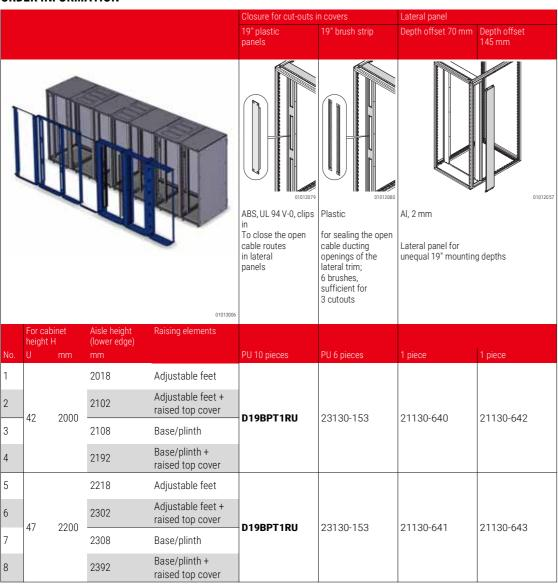
#### **COVERS WITH CABLE DUCTING, CABLE FINGER, CABLE CHANNEL**

		II OKW			Covers beside 19" plane, 800 m member		Cover with cable fingers	Cover with cable channels	Cable panel
					Cover, solid	Cover with cable ducting openings	for 220 mm recessed 19" plane		Lateral cable ducting
				01013006	for 19" planes recessed to diffe	d right; cover at top, bottom solid, rent depths (25 mm increments)	Support with cable fingers and front covers	St, with cable channel and hinged front cover	St, 1 mm, width 150 mm; with perforations for cable ties or Velcro-type tape
No.	For cal height		Aisle height (lower edge) mm	Raising elements	PU 1 kit	PU 1 kit	PU 1 kit	PU 1 kit	PU 2 pieces
1			2018	Adjustable feet					, , , , , , , , , , , , , , , , , , ,
2	42	2000	2102	Adjustable feet + raised top cover	- 23130-550	23130-558	21130-636	21130-638	23130-421
3	12	2000	2108	Base/plinth	20100 000	20100 000	21700 000	21100 000	20100-421
4			2192	Base/plinth + raised top cover					
5			2218	Adjustable feet					
6	47	2200	2302	Adjustable feet + raised top cover	- 23130-551 :	23130-559	21130-637	21130-639	23130-422
7	''	2200	2308	Base/plinth	20100 001	20100 003		21130-639	20100 422
8			2392	Base/plinth + raised top cover					



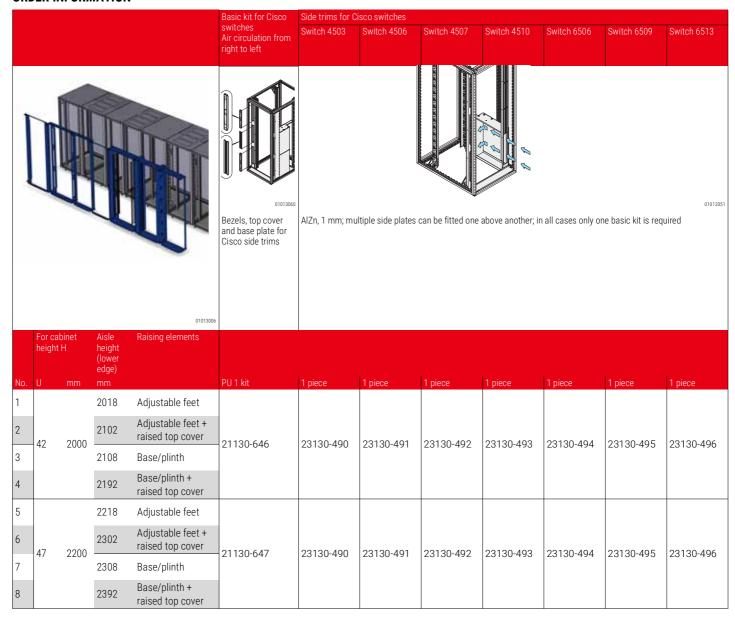
#### 19" PLASTIC FRONT PANELS, LATERAL PANELS

#### **ORDER INFORMATION**





#### **AIRFLOW FOR SIDE-TO-SIDE-COOLED SWITCHES**





#### **SEPARATING WALLS, GASKETING KITS**

#### **ORDER INFORMATION**

			ATION		Separating wall		Vertical gasket	Horizontal gasket	
					Cabinet depth 1000 mm	Cabinet depth 1200 mm	vertical gasket	For 600 mm wide cabinets	For 800 mm wide cabinets
				0101200	St, 1 mm; lateral cabinet mour prevents unauthoris	o1012056 atting, ed access	PUR flexible foam, colour similar to RAL 7021, UL 94-HF1; for vertical sealing between 10 cabinets, also suitable for base/plinth and to raise top cover	2 x bracket, St, RAL PUR flexible foam si colour similar to RA UL 94-HF1; suitable for horizont of 2 cabinets to bott when adjustable fee	eal, L 7021, al sealing tom,
	For call		Aisle height (lower edge)	Raising elements					
No.	U	mm	mm		1 piece	1 piece	PU 1 kit	PU 1 kit	PU 1 kit
1			2018	Adjustable feet					
2	42	2000	2102	Adjustable feet + raised top cover	23130-480	23130-481	23130-475	23130-477	23130-478
3		2000	2108	Base/plinth	20.00 .00	20.00 .0.	20.00 1/0	20100	20.00 .70
4			2192	Base/plinth + raised top cover					
5			2218	Adjustable feet					
6	47	7 2200	2302	Adjustable feet + raised top cover	23130-484	23130-485	23130-475	23130-477	23130-478
7	-1/		2308	Base/plinth	20100 404	20100 400	20100 470	20100 477	20100 470
8			2392	Base/plinth + raised top cover					



#### **CONFIGURATION OF SHX 30 AIR/WATER HEAT EXCHANGER**

					Frame		SHX 30 air/water he	SHX 30 air/water heat exchanger, 30 kW			
					1000 mm deep	1200 mm deep	Water connection at	t bottom	Water connection at condensate pump)	top and bottom (with	
	[5] [6]				010130	01013076		010130.77			
			(\$ (\$) (\$)	01013005	top cover and base panel; prepared to air/water heat exch	im-Line), St, RAL 7021 plate, front and rear accommodate SHX 30	;	2 PSUs, redundant power supply	1 PSU	2 PSUs, redundant power supply	
	For ca height	Н	Aisle height (lower edge)	Raising elements							
No.	U	mm	mm		1 piece	1 piece	1 piece	1 piece	1 piece	1 piece	
1			2018	Adjustable feet	-10130-226	10130-227	60714-067	60714-068	60714-077	60714-078	
2	42	42 2000	2102	Adjustable feet + raised top cover							
3			2108	Base/plinth							
4			2192	Base/plinth + raised top cover							
5			2218	Adjustable feet	-10130-228	10130-229	60714-067	60714-068	60714-077	60714-078	
6	47	2200	2302	Adjustable feet + raised top cover							
7	4/	2200	2308	Base/plinth							
8			2392	Base/plinth + raised top cover							



#### **CONFIGURATION OF SHX 30 AIR/WATER HEAT EXCHANGER**

#### **ORDER INFORMATION**

			ATION		Adimetalala fast	Carlestina for	Dana India th	Olds Anims for lass	- / li+l-
				Adjustable feet	Gasketing for adjustable feet	Base/plinth	Side trim for base		
					aujustable leet		Depth 1000 mm	Depth 1200 mm	
			10 10 0 0 0 0	01013005	St, black, for the rack, static load-carrying capacity 1000 kg. Please order gasketing separately	Polyurethane gasketing, suitable for front and rear, RAL 7021; for closing the air gap at the front	Base plinth, St, cover, St, 1.5 mm, height 100 mm, width 300 mm, RAL 7021; please order cover separately	St, 1.5 mm, height	01013072 100 mm, RAL 7021
No.	For cab height I		Aisle height (lower edge) mm	Raising elements	PU 4 pieces	PU 2 pieces	PU 1 kit	PU 2 pieces	PU 2 pieces
1			2018	Adjustable feet	- 23130-511	23130-538	23130-507		23130-363
2	42	42 2000	2102	Adjustable feet + raised top cover					
3	1 <sup>4</sup> 4	2000	2108	Base/plinth	20100 011				
4			2192	Base/plinth + raised top cover					
5			2218	Adjustable feet	-23130-511	23130-538	23130-507	23130-172	23130-363
6	47 2200	2200	2302	Adjustable feet + raised top cover					
7		2200	2308	Base/plinth					
8			2392	Base/plinth + raised top cover					



#### **CONFIGURATION OF SHX 30 AIR/WATER HEAT EXCHANGER**





#### **CONFIGURATION OF SHX 30 AIR/WATER HEAT EXCHANGER**



# nvent

# Cabinets - Varistar ServicePLUS

#### **North America**

Warwick, RI, USA Tel +1.800.525.4682 San Diego, CA, USA Tel +1.800.854.7086

#### **Europe, Middle East & India**

Straubenhardt, Germany

Tel +49 7082 794 0

Betschdorf, France

Tel +33 3 88 90 64 90

Warsaw, Poland

Tel +48 22 209 98 35

Hemel Hempstead,

**Great Britain** 

Tel +44 1442 24 04 71

Lainate, Italy

Tel +39 02 932 714 1

**Dubai, United Arab Emirates** 

Tel +971 4 37 81 700

Bangalore, India

Tel +91 80 67152000

Istanbul, Turkey

Tel +90 216 250 7374

#### **Asia Pacific**

Shanghai, China

Tel +86 21 2412 6943

Singapore

Tel +65 6768 5800

Shin-Yokohama, Japan

Tel +81 45 476 0271

#### Our powerful portfolio of brands:

CADDY ERICO HOFFMAN RAYCHEM SCHROFF TRACER

